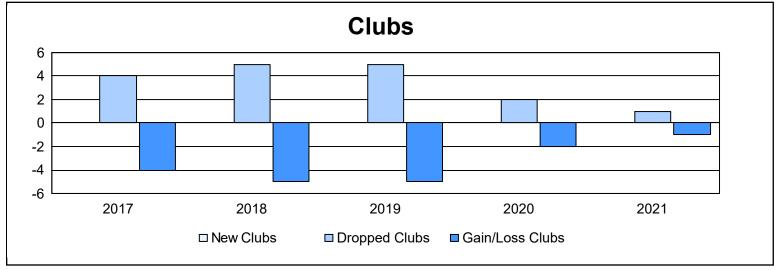
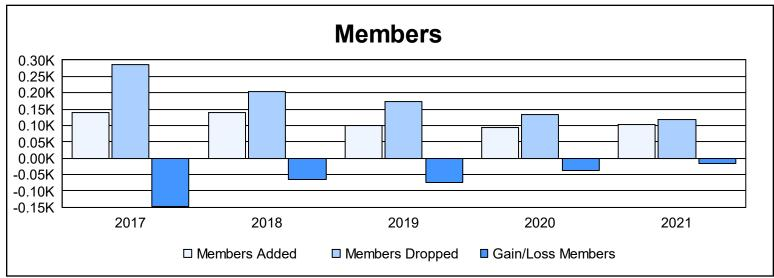
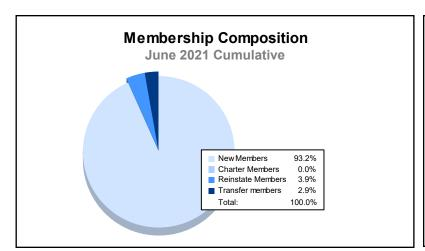
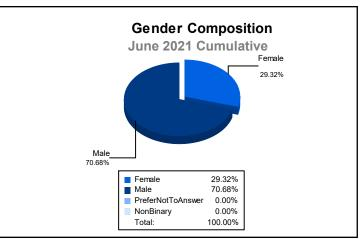
District 2 E1 As of June 2021 Cumulative

Year	New Clubs	Dropped Clubs	Gain/ Loss Clubs	New Members	Charter Members	Reinstate Members	Transfer Members	Total Member Added	Total Members Dropped	Gain/ Loss Members
2016-2017	0	4	-4	117	1	19	2	139	285	-146
2017-2018	0	5	-5	130	1	3	5	139	205	-66
2018-2019	0	5	-5	93	0	2	4	99	174	-75
2019-2020	0	2	-2	80	0	7	7	94	132	-38
2020-2021	0	1	-1	96	0	4	3	103	118	-15
Average	0	3	-3	103	0	7	4	115	183	-68









MBR0065 Page 2 of 2 5/10/2022 2:53:59AM